RESPONSE OF LONKIDA (Nauclea orientalis L.) TOWARDS MYCORRHIZAL INOCULUM IN WATERLOGGED CONDITION

FAISAL DANU TUHETERU^{1, 2*}, CECEP KUSMANA³, IRDIKA MANSUR³, and ISKANDAR⁴

¹Tropical Silviculture Major, Post-graduate School of Institut Pertanian Bogor, Bogor 16680, Indonesia ²Department of Forestry, Faculty of Forestry and Environmental Science, Halu Oleo University, Indonesia ³Department of Silviculture, Faculty of Forestry, Institut Pertanian Bogor, Bogor 16680, Indonesia ⁴Department of Soil Sciences and Land Resources, Faculty of Agriculture, Institut Pertanian Bogor, Bogor 16680, Indonesia

Received 1 August 2014/Accepted 6 October 2014

ABSTRACT

Waterlogged condition is one of environmental conditions not favorable for plants and mycorrhizal fungi. The tolerant species are more adaptive to waterlogged condition. The documented effects of Arbuscular Mycorrhizal Fungi (AMF) inoculation on wetland plant performance are inconsistent. Besides increasing the tolerance of plants, AMF also causes plants depression in waterlogged condition. This study was carried out to examine the morphoanatomical adaptation, survival, growth, biomass and nutrient uptake of lonkida (Nauclea orientalis L.) from different habitats inoculated with Arbuscular Mycorrhizal Fungi (AMF) in waterlogged condition for 90 days. Experiment procedures included: seed germination, preparation of inoculums and inoculation of AMF and waterlogged treatment. The results showed that lonkida seedlings formed lenticels (100%), adventitious roots (41%) and aerenchym under waterlogged condition. Seedlings from dry land habitats, both mycorrhizal and non-mycorrhizal, had lower height growth rate than those from other habitat types. The same results happened for relative growth rates for shoot (RGRs), root (RGRr) and total (RGRt) dry weight and the ratio of root shoots. Treatments of temporal swamp habitat without waterlogged condition and with waterlogged condition and treatment in savannah with waterlogged condition had RGRt greater than those in other treatments. In general, plant dry weight (root, shoot and total) and total N in roots and shoots were greater in the interaction between temporal swamp habitat with nonmycorrhizal in waterlogged condition. However, lonkida seedling from dry land habitat required AMF under waterlogged condition to improve biomass and N accumulation in roots. Independently, waterlogged condition increased the pool of average height gain (18%), diameter (46%), leaf area (40%), leaf length (17%) and leaf width (21%). Nonetheless, waterlogged condition treatment decreased the number of leaves (9%) and AMF colonization (71%). The results of this study indicated that seedlings from temporal swamp had good growth and high biomass in condition with or without waterlogged condition.

Keywords: Arbuscular Mycorrhizal Fungi (AMF), lonkida, morpho-anatomical adaptations, *Nauclea orientalis* L., swamp, waterlogged condition

INTRODUCTION

Waterlogged is one of environmental conditions not favorable for plants and mycorrhizal fungi (Helgason & Filters 2009). Waterlogged condition causes anaerobic condition indicated by hypoxia and anoxia (Elzenga & van Veen 2010). These conditions can affect growth, development and adaptability of plant species (Kreuzwieser & Gessler 2010;

Parolin & Wittman 2010) as well as species composition of forest stands (Kozlowski 1984, 1997). Effects of waterlogged condition is highly varied depending on genetic and age of the plants, time and duration of inundation (Kozlowski 1984) as well as depth of inundation (Iwanaga & Yamamoto 2008). Plant can tolerate waterlogged condition through morpho-anatomical and physiological adaptation mechanisms. Physiological adaptation can be done by accumulating reserves in the root in the form of carbohydrates and alcohol fermentation as an

^{*} Corresponding author : faisaldanu_28@yahoo.com

alternative (Kreuzwieser & Gessler 2010; Parolin & Wittman 2010), while morpho-anatomical adaptation is done by forming lenticels, adventitious roots and aerenchyma (Folzer *et al.* 2006; Parolin & Wittman 2010).

Plant tolerance to waterlogged condition varies and is determined by the species (Kozlowski 1984). The tolerant species are more adaptive to waterlogged condition (Kogawara et al. 2006). However, differences in habitat of the species also largely determine the success of the plant to survive in inundation condition (Ferreira et al. 2009; Nielsen et al. 2010). Several studies have reported that species growing naturally in the inundated area are more tolerant to waterlogged condition, such as Nyssa sylvatica (Keeley 1980), female Populus angostifolia (Nielsen et al. 2010) and Himatanthus sucuba (Ferreira et al. 2009). Information on tropical species tolerance and adaptation to inundation still needs to be studied (Parolin 2009). In Indonesia, research on tolerant species toward different types of inundated habitat is still very limited.

Lonkida (Nauclea orientalis L.) is a tropical multipurpose tree species that grows naturally in a variety of habitat types including wetlands (Petty & Douglas 2010; Kartikasari et al. 2012) and has natural distribution in Indonesia (Whitmore et al. 1997; Keβler et al. 2002). This species has potential uses for agroforestry, phytoremediation and rehabilitation of degraded land, including wetlands (Marghescu 2001; Amihan-Vega & Mendoza 2005; Mawaddah 2012) and medicinal plant (Lim 2013). A preliminary study of lonkida response to waterlogged condition in greenhouse scale had been conducted and it was confirmed that this species was tolerant to waterlogged condition (Kurniawati 2011). However, studies related to growth response, adaptation, and plant nutrient uptake ability of lonkida from various habitats under waterlogged condition had not been reported.

This species was also reported to be colonized by Arbuscular Mycorrhizal Fungi (AMF) *Glomus mossea* in India (Sudha & Ammani 2010) and showed good growth response to the application of AMF in waterlogged condition (Kurniawati 2011). Tolerance to waterlogged condition could be enhanced through AMF inoculation. Association of inundated plants with AMF is part of strategy to improve nutrient uptake and oxygen circulation (Elzenga & van Veen 2010). In

waterlogged condition, AMF association could improve growth (Osundina 1998; Fougnies et al. 2007), biomass and nutrient uptake, especially phosphorus (Muok & Ishii 2006; Fougnies et al. 2007), the growth of root systems (Qiang-Sheng et al. 2013) and the structure of plant communities (Bauer et al. 2003). However, colonization, abundance and benefits of AMF in waterlogged condition can vary among plant species (Bauer et al. 2003) due to species of AMF used (Secilia & Bagyaraj, 1994; Sah et al. 2006), availability of phosphorus (Stevens et al. 2002; Garcia et al. 2008) and distance from the AMF rhizospher (Keeley 1980). Biomass of mycorrhizal Nyssa sylvatica seedlings from inundated seed sources were higher than that from dry areas (Keeley 1980).

The purpose of this study was to examine the morpho-anatomical adaptation, survival, growth, biomass production and nutrient uptake of AMF-inoculated lonkida originated from different habitat types in waterlogged condition.

MATERIALS AND METHODS

Experiment Procedures

Seed germination

Lonkida seeds were collected from mother trees grown in different habitat types (swamps, temporary swamps, temporary swamps savannah and dry land areas) in Kendari City, Konawe and South Konawe District (Fig. 1), Southeast Sulawesi Province. Lonkida seeds were germinated in plastic boxes having dimension of 20x20x5 cm containing sterile soil media (±1 kg) and were grown until reaching seedling stage at age of 150 days before being used in this experiment. There were 144 seedlings ready to be used in this experiment.

Inoculum preparation and AMF inoculation

AMF inoculum used was mycofer IPB containing 4 (four) species of AMF, namely *Glomus etunicatum, Glomus manihotis, Acaulospora tuberculata* and *Gigaspora margarita*. The number of spores per 5 g of inoculum was 57-125 spores. Before AMF inoculation, polybags having size of 15x20 cm were filled with sterile soil media (1.5 kg soil media/bag). There were 72 lonkida seedlings having age of 150 days inoculated with AMF inoculum and subsequently were called mycorrhizal seedlings. The other 72 lonkida

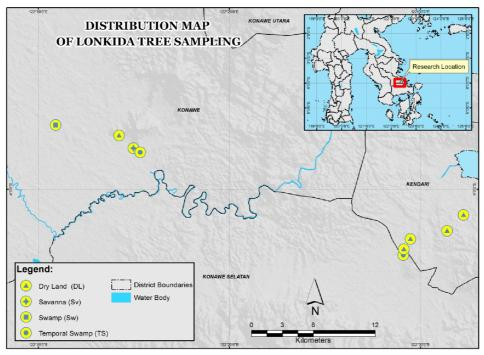


Figure 1. Distribution map of lonkida tree sampling

seedlings were not inoculated with AMF inoculum and served as control treatment; subsequently were called non-mycorrhizal seedlings. Chemical properties of the sterile soil media were pH 5.2, organic C (Walkey & Black) 0.27%, total N (Kjeldahl) 0.06%, C/N ratio 5, available P (Bray I/II) 2.5 ppm, exchangeable Ca, Mg, K, Na, and CEC were 10.32 cmol/kg, 1.49 cmol/kg, 0.66 cmol/kg, 1.76 cmol/kg and 19.79 cmol/kg (Extract Buffer 1.0 N NH₄OAc pH 7.0), respectively.

Waterlogged treatment

Mycorrhizal and non-mycorrhizal seedlings at age of 150 days after planting were then treated with waterlogged condition. Each seedling was placed in a polybag having size of 26.5x23 cm containing sterile soil media. A total of 72 seedlings inside polybags were immersed in water, while the other 72 seedlings inside polybags were not immersed, but watered every day as control (Garcia *et al.* 2008). Water level was monitored every 3 days.

Experimental design

This study used factorial in a completely randomized design (CRD) consisting of 3 factors:

Treatment A= habitat origin of lonkida consisted of:

 A_0 =dry land;

 A_1 =swamp;

 A_2 =temporal swamp;

 A_3 = temporal swamp savannah.

2. Treatment B = AMF inoculum treatment consisted of:

 B_0 = uninoculated (non-mycorrhizal);

B₁= inoculated with AMF inoculum (mycorrhizal).

3. Treatment C = waterlogged treatment consisted of:

 C_n =control (non-waterlogged);

C₁=waterlogged.

Each treatment was replicated 3 times and each replication consisted of 3 test plants. The experiment was conducted for 90 days. At the end of experiment, the seedlings' age was 240 days old.

Data Collection

Growth

Measurements were conducted at the end of the experiment (at the end the 90-day experiment) for seedling height, seedling diameter, number of leaves per seedling and plant survival. Measurement of leaf area was conducted using green leaf area meter GA-5 model. Relative growth rates (RGR) for total (RGTt), shoots (RGTs) and roots (RGTr) dry mass for control and waterlogged condition were then calculated using the formula of Mendoza *et al.* (2005):

RGRi = $(\ln Wt_f - \ln Wt_o)/(t_f - t_o)$ where:

RGR= relative growth rate of plants;

i= total dry weight, shoots and roots;

Wt_f = plant dry weight (total, shoots and roots) at the end of the experiment (seedlings' age was 240 days old);

Wt_o= plant dry weight at the beginning of experiment period (seedlings' age was 150 days old);

t_f-t_o= the difference between the initial and the total period of growth (experiment period was 90 days).

Dry weight and nutrients in plant tissue

At the end of 90 days, the shoots and roots were harvested. Fresh shoots and roots were ovendried at 70 °C for 48 hours (Garcia et al. 2008). Determination of P was carried out using HNO₃-HCIO₄ method, and N by Kjeldahl (Balai Penelitian Tanah 2009). For N and P, two expressions of nutrient uptake efficiency was calculated i.e. concentration per unit of dry weight and total (accumulation) uptake per unit of dry weight.

Morpho-anatomical adaptation

Observation and counting of the number of lenticels and adventitious roots were done every week using non-destructive samples. The data of lenticels and adventitious roots were obtained at the end of experiment. The proportion data of lenticels number and adventitious roots were the ratio between the number of samples forming lenticels and adventitious roots. Aerenchyma observations for the lenticles and adventitious roots were made by following the method of freezing microtome (Longstreth 1879). Roots of 3 cm long (diameter < 3 mm) were immersed in 70% alcohol solution (24 hours). The roots were then cut using scissors into root pieces of 0.5 cm long. The root pieces were then put in Yamato Mc-802A Electro Freezer for 2-3 minutes at -15 °C. The roots were then cut using Yamato RV-240 microtome with thickness of 20 µm. Before the roots were placed on object glasses, several drops of 20% glycerol solution were applied on the object glasses, while the roots were stained with safranin. Aerenchyma observation was made using Axio Imager microscope A1m/Axiocam MRc5 (200x magnification).

Susceptibility Index (SI)

For all measured plants and soil variables, Susceptibility Index (SI) was calculated using the method of Hiler *et al.* (1972):

SI = 1 - (waterlogged plant/non-waterlogged plant) SI value will be positive if the waterlogged condition decreases the variables measured. On the other hand, SI value will be negative if waterlogged condition increases the variables measured.

AMF spore density and colonization

Thirty grams of soil samples were collected from soil medium in polybags used as mychorrizal lonkida medium. Spores were extracted from soil using wet sieving and decanting method (Gerdemann & Nicolson 1963) followed by centrifugation; supernatant acquired was added with 50% sugar solution (Walker et al. 1982). AMF spores extracted were observed and counted under a dissecting microscope with 35x magnification. Root colonization was observed by using root staining technique of Brundrett et al. (1996). Fresh roots were cleaned in 10% KOH for 2 days, then were immersed in H₂O₂ for 10-20 minutes and were rinsed thoroughly with water. The roots were then soaked in HCI 0.2% for 20 minutes and then were stained with trypan Blue solution (0.05%). Ten root samples (1 cm long) from each plant were observed under a microscope with 200x magnification. Root colonization was calculated using the formula of Brundrett *et al.* (1996):

% root colonization =

Number of fields-of-view containing mycorrhizae x 100% Total observed fields-of-view

Data Analysis

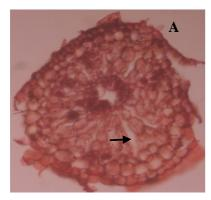
Data were analyzed using analysis of variance (ANOVA). Abnormal data were normalized using logarithmic transformation. The data were further analyzed using Duncan's multiple range test (DMRT) for means comparison. Data analyses were computed using SAS 9.1.3 portable program.

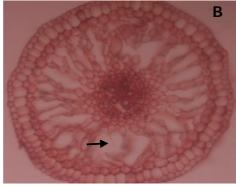
RESULTS AND DISCUSSION

Morpho-Anatomical Adaptation

Seedlings of lonkida have morpho-anatomical adaptation mechanisms to survive in waterlogged condition. The results showed that lonkida

seedlings produced adventitious roots, lenticels and aerenchyma (Fig. 2 and Table 1). Lenticels began to form within 3 to 5 days after being in the waterlogged condition. All seedlings under waterlogged condition formed 100% lenticels (Table 1). Lonkida seedlings grown in








Figure 2. Cross-section of lonkida root tissue (x200 magnification) showing the presence of aerenchyma in (A) non-waterlogged condition; (B) waterlogged condition; (C) formation of lenticels (Le) and adventitious roots (Ad)

Table 1. Measurement of the observed variables for lonkida seedlings grown in waterlogged condition and in nonwaterlogged condition

Variables	Measurement for los seedlings grown waterlogged condi (mean±SE)	in	Measurement for lonkida seedlings gro in non-waterlogged condition (mean±SE)		SI	Effect of waterlogged condition
Plant growth variables						
Survival	100 ± 0.00	a	100 ± 0.00	a	ns	ns
Height (cm)	8.13 ± 2.45	a	6.18±1.177	b	-0.32	+
Diameter (mm)	1.81±0.31	a	1.24±0.25	b	-0.46	+
Total of leaves (blade)	13.1±0.838	b	14.3±1.183	a	0.09	-
Leaf area (cm²)	9.8 ± 3.045	a	7.0 ± 0.659	b	-0.40	+
Leaf length (cm)	8.2 ± 0.878	a	7.0 ± 0.363	b	-0.17	+
Leaf width (cm)	2.9 ± 0.431	a	2.4 ± 0.132	b	-0.21	+
RGRs (per day)	0.0084 ± 0.0032	a	0.0060 ± 0.0015	b	-0.42	+
RGRr (per day)	0.0075 ± 0.0035	a	0.0069 ± 0.0020	a	ns	ns
Shoot/root ratio	1.89 ± 0.25	a	1.77±0.32	a	ns	ns
Adaptation to waterlogged condition						
Total adventious root	1.16±0.552	a	0.0 ± 0.00	b	-	+
Adventious root (%)	48.6 ± 17.005	a	0.0 ± 0.00	b	-	+
Total lenticels	30.9 ± 2.91	a	1.3 ± 0.35	b	-22.7	+
Lenticels (%)	100 ± 0.00	a	81±16.95	b	-0.23	+
AMF symbiosis						
AMF colonization (%)	11.5 ± 2.64	b	29.1±6.25	b	0.61	-
Nutrient uptake						
N in root (%)	1.091±0.13	a	1.185±0.10	a	ns	ns
N in shoot (%)	0.73 ± 0.059	b	0.83 ± 0.061	a	0.12	-
P in root (%)	0.208 ± 0.14	a	0.203 ± 0.016	a	ns	ns
Total P in root (mg)	0.255 ± 0.05	a	0.199 ± 0.033	b	-0.28	+
P in shoot (%)	0.124 ± 0.02	a	0.108 ± 0.013	a	ns	ns
Total P in shoot (mg)	0.276±0.11	a	0.178±0.029	b	-0.55	+

Notes:

¹⁾ Figures followed by the same letters in different columns are not significantly different according to DMRT at 95 % confidence level

²⁾ ns = not significantly different

³⁾ SI/Susceptibility index = 1-(waterlogged plant/non-waterlogged plant)

RESULTS AND DISCUSSION

Morpho-Anatomical Adaptation

Seedlings of lonkida have morpho-anatomical adaptation mechanisms to survive in waterlogged condition. The results showed that lonkida seedlings produced adventitious roots, lenticels and aerenchyma (Fig. 2 and Table 1). Lenticels began to form within 3 to 5 days after being in the waterlogged condition. All seedlings under waterlogged condition formed 100% lenticels (Table 1). Lonkida seedlings grown in waterlogged condition had an increase in lenticels and adventitious roots compared with lonkida seedlings grown in non-waterlogged condition (Table 1). Aerenchyma was formed in the root cortex of lonkida in both waterlogged and nonwaterlogged conditions. Aerenchyma proportion in root tissue of lonkida grown in waterlogged condition was greater than that of lonkida grown in non-waterlogged condition (Fig. 2).

Seedlings of lonkida adapted to waterlogged condition by modifying the morphology and anatomy of the body through lenticels, adventitious root and aerenchyma formations. In the treatment where lonkida seedlings were grown in non-waterlogged condition and swamp habitat, the lenticels percentage was below 100 %. The same finding was found in aerenchyma in root tissue. Adventitious root formation were absent in treatment where lonkida seedlings were grown in non-waterlogged condition. The adaptation mechanism improves the oxygen uptake ability and oxygen transfer to plant tissues in waterlogged condition (Yin et al. 2012). Thus, morphological and anatomical adaptations could reduce hypoxic condition and contribute to the restoration and maintenance of aerobic respiration of seedlings in waterlogged condition (Ashraf 2012). Lenticels were crucial in the diffusion of oxygen and anaerobic metabolism resulting products (ethanol, CO₂ and CH₄) and played a role in plant water homeostasis (Ashraf 2012). The adventitious root of plants tolerant to waterlogged condition was formed to play the role as the main root replacement to maintain water and mineral supplies when the main roots were not functioning normally, to maintain aerobic respiration of seedlings and to initiate stomata opening (Kozlowski 1997; Ashraf 2012). Network of aerenchyma contributed to the life

and growth of plants in a long term waterlogged condition (Ashraf 2012).

Adaptation mechanisms mentioned above were found both in plants tolerant or intolerant to waterlogged condition. Lenticels and adventitious root were found in woody plant, such as Calophyllum brasilienses Camb (de Oliveira & Joly 2010), Erythrina speciosa (Medina et al. 2009), Larix Iaricina (Islam & Macdonald 2004), Populus deltoids (Béjaoui et al. 2012), Salix gracilistyla (Nakai et al. 2010) and Salix martiana (Parolin 2009). Aerenchyma formation in root also occurs in Erythrina speciosa (Medina et al. 2009), Melaleuca cajuputi (Tanaka et al. 2011) and Quercus petraea (Folzer et al. 2006). In addition to the above mechanisms, the roots of lonkida seedlings also appeared on the surface of the media and out through the holed polybags. These facts indicated that the roots could grow well in waterlogged condition and could absorb oxygen and nutrients for the plants. The formation of leaves and roots in waterlogged condition was thought to support growth through the activity of oxygen uptake, increased water and nutrient contents and increased photosynthesis activity (Kozlowski 1997). Increased seedling growth in waterlogged condition indicated that lonkida seedlings had high efficiency in the improvement of biomass per each nutrient absorbed and maintained aerobic respiration (Kozlowski 1997; Tanaka et al. 2011).

Plant Growth

Height of lonkida seedlings in temporal swamp and savannah habitats without mycorrhiza showed significant difference from other treatments, except for treatment in swamp habitats either with or without mycorrhiza (Fig. 3a). Lonkida seedlings grew better in waterlogged condition compared with those in non-waterlogged condition, with height growth differences of 32%, diameter differences of 46%, leaf area differences of 40%, leaf length differences of 17% and leaf width differences of 21% between the two treatments (Table 1). Nonetheless, waterlogged condition reduced the number of leaves by 9%. Temporal swamp habitat on waterlogged condition had the highest RGRt value (0.0125 g/day) and the lowest RGRt value occurred in the dry land under waterlogged condition (0.0047 g/day) (Fig. 3b). Treatment of

waterlogged condition did not significantly affect RGRr, but RGRs increased by 42% (Table 1). Non-mycorrhizal lonkida seedlings had higher RGRs, RGRr and RGRt compared with mycorrhizal lonkida seedlings (Table 3). The results of this study indicated that waterlogged condition did not inhibit vertical growth (root and shoot) and horizontal growth (diameter) of plant.

Lonkida seedlings originated from dry land habitats have lower height growth rate, RGRs, RGRr, RGRt and root shoot ratio compared with lonkida seedlings originated from other habitat types, for both mycorrhizal and non-mycorrhizal treatments. The results of this study indicated that lonkida seedlings originated from dry land habitat were not suitable to be planted in waterlogged condition. Several studies have reported the same results, such as study on the female Populus angustifolia that grew naturally in inundated area was more tolerant to waterlogged condition within 15 weeks compared to male P. angustifolia male which originated from the dry land (Nielsen et al. 2010). Ferreira et al. (2009) reported that Himatanthus sucuba originated from non-flooded areas (terra-firme) was intolerant to waterlogged condition compared with that originated from inundated area (Varzea) in Amazonian flood plain. However, shoot root ratio of seedlings originated from dry habitats were smaller than those from other habitats. The low shoot root ratio was assumed as being a protective mechanism from dehydration through transpiration (van Splunder et al. 1996). Another strategy that might occur was that seedlings from dry land habitats had more C translocation to the roots than to the shoots (Martinez *et al.* 2012).

In contrast to the dry habitats, lonkida seedlings originated from temporal swamp habitat in waterlogged and non-waterlogged conditions and lonkida seedlings originated from savannah habitat in waterlogged condition had greater RGRt compared with RGRt in other treatments. The average height growth of lonkida seedlings from temporal swamp and savannah habitats were quite high, indicating that lonkida seedlings from both habitats were tolerant to waterlogged condition; which also indicated that the physiological adaptation mechanism of the seedlings was not disrupted and morphoanatomical change was formed well in the

waterlogged condition. In addition, lonkida seedlings in the temporal swamp grew well in dry condition and in waterlogged condition. Parolin (2009) explained that the differences in the type of tolerance to waterlogged condition were strongly associated with ecotype differences among habitats due to natural selection. The results of this experiment indicated that lonkida is a species having relatively broad ecological distribution, compared to most species from inundated area, which generally had relatively small ecological amplitude (Parolin 2009).

Plant Biomass

Table 2 shows significant difference on shoot dry weight was shown for mychorrizal lonkida seedlings originated from dry land in waterlogged condition, non-mychorrizal lonkida seedlings originated from swamp in waterlogged condition, non-mycorrhizal lonkida seedlings originated from savannah in waterlogged condition and mycorrhizal lonkida seedlings originated from savannah in non-waterlogged condition. The same table also shows that root dry weight of mycorrhizal lonkida seedlings originated from dry land in waterlogged condition was significantly different from all other treatments. Significant difference on total dry weight was shown for mycorrhizal lonkida seedlings originated from dry land in waterlogged condition, non-mycorrhizal lonkida seedlings originated from savannah in waterlogged condition and mycorrhizal lonkida seedlings originated from savannah in nonwaterlogged condition (Table 2). Shoot-root ratio of non-mycorrhizal lonkida seedlings was higher (1.95) than that of mycorrhizal lonkida seedlings (1.65) (Table 3).

The results of this study showed that lonkida seedlings had various adaptation strategies to overcome environmental stress. Seedlings from dry habitats required mycorrhizae fungi in waterlogged condition. Some studies also indicated that AMF improved plant tolerance in waterlogged condition (Osundina 1998; Neto *et al.* 2006; Fougnies *et al.* 2007). The role of AMF in waterlogged condition can be seen from increase of nutrient uptake especially P (Stevens *et al.* 2002; Muok and Ishii 2006; Fougnies *et al.* 2007; Garcia *et al.* 2008) in enhancing growth (Secilia &

Table 2. Interactions effect among habitat, mycorthizae application, and waterlogged condition on the observation variables

						Variable			
	Treatment	at	AMF Spore (mean±SE)	Vesicle (mean±SE)	Shoot dry weight (g) (mean±SE)	Root dry weight (g) (mean±SE)	Total dry weight (g) (mean±SE)	Total N in root (mg) (mean±SE)	Total N in shoot (mg) (mean±SE)
De.; 1000	non- mycorthizal	non-waterlogged waterlogged	$0.00\pm0.00e$ 0.00 ± 0.00 e	0.00±0.00 c 0.00±0.00 c	1.66 ± 0.25 a 1.55 ± 0.23 a	0.91 ± 0.22 a 1.10 ± 0.04 a	2.57 ± 0.46 a 2.65 ± 0.21 a	9.4 ± 1.93 a 11.4 ± 0.43 a	$13.5\pm0.95 \text{ a}$ $11.1\pm1.40 \text{ a}$
DIy land	mycorthizal	non-waterlogged waterlogged	279±15.67 c 169±13 _. 17 cd	9.70 ± 0.33 a 11.1 ± 0.94 a	$1.31\pm0.06 \text{ a}$ 2.19 $\pm0.28\text{ab}$	1.04 ± 0.03 a 1.70 ± 0.14 ab	$2.35\pm0.05 a$ $3.89\pm0.35 ab$	$11.5\pm0.20 \text{ a}$ 21.5±5.28 b	$10.8\pm1.40 a$ $15.4\pm1.34 a$
Sugar	non- mycorthizal	non-waterlogged waterlogged	0.00 ± 0.00 e 0.00 ± 0.00 e	0.00±0.00 0.00±0.00 c	1.76 \pm 0.21 a 2.41 \pm 0.28 ab	0.84 ± 0.11 a 1.12 ± 0.07 a	$2.60\pm0.31 \text{ a}$ $2.53\pm0.34 \text{ a}$	$9.4\pm0.68 \text{ a}$ $11.9\pm0.73 \text{ ab}$	$14.8\pm1.79 \text{ a}$ $16.0\pm2.26 \text{ ab}$
дшьмс	mycorthizal	non-waterlogged waterlogged	$347\pm48.31 \text{ b}$ $155\pm36.47 \text{ b}$	3.30±0.88 b 4.40±0.73 b	1.49 ± 0.17 a 1.82 ± 0.19 a	1.00 ± 0.13 a 1.06 ± 0.16 a	$2.49\pm0.27 \ a$ $2.88\pm0.34 \ a$	12.6 \pm 0.98 ab 10.9 \pm 1.62 a	$12.4\pm0.89 \text{ a}$ $14.5\pm1.76 \text{ a}$
Temporal	non- Temporal mycorthizal	non-waterlogged waterlogged	0.00±0.00 e 0.00±0.00 e	0.00±0.00 c 0.00±0.00 c	1.64 ± 0.14 a 3.32 ± 0.38 b	$0.99\pm0.33 \text{ a}$ 1.72±0.16 b	2.63 ± 0.48 a 5.04 ± 0.54 b	10.7 ± 2.26 a 16.3 ± 1.07 ab	13.6±1.48 a 25.0±3.66 b
swamp	mycorthizal	non-waterlogged waterlogged	$652\pm31.65 \text{ a}$ $128\pm15.96 \text{ d}$	3.80 ± 0.77 b 4.60 ± 0.47 b	1.43 ± 0.09 a 1.98 ± 0.26 a	1.15 ± 0.17 a 1.15 ± 0.13 a	$2.58\pm0.18 a$ $3.13\pm0.36 a$	13.4 \pm 1.84 ab 13.0 \pm 1.35 ab	12.6 ± 0.80 a 14.1 ± 2.58 a
Savannah	non- mycorthizal	non-waterlogged waterlogged	0.00±0.00 e 0.00±0.00 e	0.00±0.00 0.00±0.00 c	1.56 ± 0.16 a 2.34 ± 0.43 ab	$0.81\pm0.07 a$ $1.16\pm0.18 a$	2.37±0.23 a 3.49±0.60 ab	$10.5\pm0.84 \text{ a}$ $14.1\pm2.49 \text{ ab}$	13.5±0.38 a 15.4±1.47 a
Cay and the	mycorthizal	non-waterlogged waterlogged	449±56.33 b 142±17.57 d	$1.00\pm0.74 \text{ bc}$ $9.00\pm0.61 \text{ a}$	2.28 ± 0.23 ab 1.71 ± 0.24 a	$1.18\pm0.15 a \\ 0.72\pm0.05 a$	$3.47\pm0.30 \text{ ab}$ $2.42\pm0.27 \text{ a}$	$14.2\pm 2.49 \text{ ab}$ 7.2±0.77 a	$16.3\pm0.80 \text{ ab}$ $14.2\pm3.02 \text{ a}$
Notes:									

Notes: Figures followed by the same letter in the same column are not significantly different according to DMRT at 95 % confidence level

Table 3. Effect of mycorthizae application on some variables observed

Variables Variables Diameter (mm) 1.31±0.24 b Shoot root ratio 1.65±0.27 b RGRs (per day) 0.0052±0.0015 b RGRt (per day) 0.0052±0.0013 b RGRt (per day) 0.0052±0.0012 b	S
0.00	(mean±SE)
0.00; 00:00 00:00	1.74±0.30 a
	1.95±0.28 a
	0.0092 ± 0.0029 a
	0.0092 ± 0.0034 a
	0.0091 ± 0.0028 a
Cons. P in root (%) 0.196 ± 0.011 b	0.215 ± 0.017 a

Notes: Figures followed by the same letters in different columns are not significantly different according to DMRT at 95% confidence level

Bagyaraj 1994; Osundina 1998; Fougnies *et al.* 2007) and plant biomass (Keeley 1980; Secilia & Bagyaraj 1994).

Nutrient Uptake

The highest total N in root occurred in mycorrhizal lonkida seedlings originated from dry land habitat in waterlogged condition. The highest total N in shoot occurred in non-mycorrhizal lonkida seedlings originated from temporal swamp in waterlogged condition (Table 2). The results of this study revealed that AMF was needed by seedlings of dry land habitat in waterlogged condition. N uptake by AMF in waterlogged condition had also been reported in Aster tripolium (Neto et al. 2006). In contrast to the dry habitats, seedlings of temporal swamp habitat did not require mycorrhizae in waterlogged condition. Non-mycorrhizal lonkinda seedlings from temporal swamp in waterlogged condition had higher N accumulation in leaves and roots. Total P in root of lonkida seedlings grown in waterlogged condition was higher than that of lonkida seedlings grown in non-waterlogged condition (Table 1) which was in line with research on plants of Lotus Glaber Mill. (Mendoza et al. 2005; Garcia et al. 2008).

Arbuscular Mycorrhizal Fungi (AMF) Colonization and Spore Density

Arbuscular mycorrhizal fungi (AMF) colonization in waterlogged condition was 61% lower than that in non-waterlogged condition (Table 1). AMF structures found in the roots of lonkida were internal hyphae, external hyphae, hyphal coils, vesicles and arbuscular. The internal structure of the AMF hyphae was commonly good without waterlogged condition. The numbers of vesicles per 1 cm roots were more in lonkida seedlings grown in waterlogged condition (Table 2). Waterlogged condition inhibited colonization and spore density of AMF. AMF colonization was believed to decrease the density of spores in waterlogged condition due to anaerobic environment (Escudero & Mendoza 2005; Mendoza et al. 2005; Garcia et al. 2008; Stevens et al. 2011; Wu et al. 2013). The low number of spores in this study attributed to the fact that the species of AMF used were not originated from areas with waterlogged condition (Qiang-Sheng et al. 2013), or oxygen -deficient

condition (Kozlowski 1997), or had limited supply of C from the host (Neto et al. 2006). Thus, the AMF was not able to sporulate and had limited external hyphae resulting from waterlogged condition (Secilia & Bagyaraj 1994; Sah et al. 2006). Nevertheless, other studies showed higher colonization of AMF in waterlogged condition (Sah et al. 2006; Neto et al. 2006; Faougnies et al. 2007). In addition to the species of AMF, plant species (Bauer et al. 2003), availability of P (Stevens et al. 2002; Garcia et al. 2008), distance from the AMF rhizospher (Keeley 1980) as well as depth and duration of waterlogged condition also contributed to the AMF symbiosis (Graham et al. 2013).

Arbuscular mycorrhizal structure found were the internal and external hyphae, vesicles, arbuscular, coil and spores. Arbuscules found and the numbers of vesicles per cm root were more in waterlogged condition than in non-waterlogged condition. Arbuscule is a structure of AMF in the root that acts as a terminal for the transfer of nutrients from the host to the AMF and the transfer of carbon to fungi (Smith & Read 2008). Vesicles are storage structures and can support the growth of the internal hyphae (Smith & Read 2008). In waterlogged condition, vesicle structures were found in large quantities. The results of this study indicated that the AMF saved a lot of energy in the vesicles needed to adapt to the waterlogged condition (Garcia et al. 2008). This fact had also been reported in the roots of Lotus tenuis (Mendoza et al. 2005) and Citrus junos (Qiang-Sheng et al. 2013). Low number of arbuscules in the root of lonkida also showed that the transfer of C from plants to fungi was low and inhibited sporulation process

CONCLUSIONS

Lonkida seedlings had high survival rate and adapted to waterlogged condition by modifying the morpho-anatomical through formation of lenticels, adventitious roots and aerenchyma. Lonkida seedlings from inundated habitat tended to have higher growth and biomass. In waterlogged condition, AMF treatment increased biomass and N accumulation in roots of lonkida seedlings originated from dry land habitat. Arbuscular mycorrhizal fungi (AMF) colonization in waterlogged condition was lower

than that in non-waterlogged condition. Based on these results, lonkida has the potential to be used for rehabilitating degraded mining lands.

REFERENCES

- Amihan-Vega B, Mendoza JD. 2005. Benefits from tree growing In the degraded uplands: empirical realities from Tabango, Leyte, the Philippines. In: Harrison S, Herbohn J, Suh J, Mangaoang E, Vanclay J, editors. ACIAR Smallholder Forestry Project-Redevelopment of a Timber Industry Following Extensive Land Clearing: Proceedings from The End-of-Project Workshop. Ormoc city, The Philipines, 19-21 August 2004. p 93-106.
- Ashraf MA. 2012. Waterlogging stress in plants : a review. Afr J Agric Res. 7(13): 1976-81.
- Balai Penelitian Tanah. 2009. *Petunjuk Teknis Analisis Kimia Tanah, Tanaman, Air dan Pupuk*. Bogor (ID): Balai Besar Litbang Sumber Daya Lahan Pertanian, Balai Penelitian dan Pengembangan Pertanian Departemen Pertanian.
- Bauer CR, Kellogg CH, Bridgham SD, Lamberti GA. 2003. Mycorrhizal colonization across hydrologic gradients in restored and reference freshwater wetlands. Wetlands 23(4): 961-68.
- Béjaoui Z, Albouchi A, Lamhamedi MS, Abassi M, El Aouni MH. 2012. Adaptation and morpho-physiology of three *Populus deltoides* Marsh. x *P. Nigra* L. Clones after preconditioning to prolonged waterlogging. Agroforest Syst 86:433-42.
- Brundrett M, N Bougher, B Deu, T Grove, Majalaczuk. 1996. Working with Mycorrhizas in Forestry and Agriculture. Canberra (AU): Australian Centre for International Agriculture Research.
- de Oliveira VC, Joly CA. 2010. Flooding tolerance of *Calophyllum brasiliense* Camb. (Clusiaceae): morphological, physiological and growth responses. Trees 24:185-93.
- Elzenga JTM, van Veen H. 2010.Waterlogging and plant nutrient uptake. In: Mancuso S, Shabala S, editor. Waterlogging Signalling and Tolerance in Plants. New York(US): Springer. p 23-36.
- Escudero V, Mendoza R. 2005. Seasonal variation of arbuscular mycorrhizal fungi in temperategrasslands along a wide hydrologic gradient. Mycorrhiza 15: 291-99.
- Ferreira C da Silva, Piedade MTF, Tine MAS, Rossatto DR, Parolin P, Buckeridge MS. 2009. The role of carbohydrates in seed germination and seedling establishment of *Himatanthus sucuuba*, an Amazonian tree with populations adapted to flooded and non-flooded condition. Ann Bot. 104: 1111-19.

- Folzer H, DatJF, Capelli N, Rieffel D, BadotPM. 2006. Response of sessile oak seedlings (*Quercus petraea*) to flooding: an integrated study. Tree Physiol. 26:759-66.
- Fougnies L, Renciot S, Muller F, Plenchette C, Prin Y, de Faria SM, Bouvet JM, Nd Sylla S, Dreyfus B, Bâ AM. 2007. Arbuscular mycorrhizal colonization and nodulation improve flooding tolerance in *Pterocarpus officinalis* Jacq. seedlings. Mycorrhiza 17: 159-66.
- Garcia I, Mendoza R, Pomar MC. 2008. Deficit and excess of soil water impact on plant growth of *Lotus tenuis* by affecting nutrient uptake and arbuscular mycorrhizal symbiosis. Plant Soil 304: 117-31.
- Gerdemann JW, Nicolson TH. 1963. Spores of mycorrhizal endogone species extracted from soil by wet sieving and decanting. Trans. Brit. Mycol. Soc. 46: 235-44.
- Graham LL, Turjaman M, Page SE. 2013. *Shorea balangeran* and *Dyera polyphylla* (syn. *Dyera lowii*) as tropical peat swamp forest restoration transplant species: effects of mycorrhizae and level of disturbance. Wetlands Ecol Manage 21(5):307-21.
- Helgason T, Fitter AH. 2009. Natural selection and the evolutionary ecology of the arbuscular mycorrhizal fungi (*Phylum Glomeromycota*) [DARWIN REVIEW]. J Exp Bot 60(9): 2465-80.
- Hiler EA, van Bavel CHM, Hossain MM, Jordan WR. 1972. Sensitivity of southern peas to plant water deficit at three growth stages. Agron. J. 64: 60-4.
- Islam MA, Macdonald SE. 2004. Ecophysiological adaptations of black spruce (*Picea mariana*) and tamarack (*Larix laricina*) seedlings to flooding. Trees 18: 35-42.
- Iwanaga F, Yamamoto F. 2008. Effects of flooding depth on growth, morphology and photosynthesis in *Alnus japonica* species. New For. 35:1-14.
- Kartikasari SN, Marshal AJ, Beehler BM. 2012. *Ekologi Papua: Seri Ekologi Indonesia Jilid VI*. Jakarta(ID): Yayasan Pustaka Obor Indonesia dan Conservation International.
- Keeley JE. 1980. Endomycorrhizae influence groth of blackgum seedlings in flooded soils. Am J Bot 67(1): 6-9
- Keßler PJA, Bos MM, Daza SECS, Kop A, Willemse LPM, Pitopang R, Gradstein SR. 2002. Checklist of woody plants of Sulawesi, Indonesia. Blumea, Suplement 14. Leiden (DE): National Herbarium Nedereland and Universiteit Leiden branch. p 160.
- Kogawara S, Yamanoshita T, Norisada M, Masumori M, Kojima K. 2006. Photosynthesis and photoassimilate transport during root hypoxia in *Melaleuca cajuputi*, a flood-tolerant species, and in *Eucalyptuscamaldulensis*, a moderately flood-tolerant species. Tree Physiol. 26:1413-23.
- Kozlowski TT. 1984. Responses of woody plants to flooding. In: Kozlowski TT, editor. *Flooding and Plant*

- Growth. San Diego(US): Academic Press. p 129-59.
- Kozlowski TT. 1997. Responses of woody plants to flooding and salinity. Tree Physiol Monograph No. 1:1-29.
- Kreuzwieser J, Gessler A. 2010. Global climate change and tree nutrition: influence of water availability [Invited Review: part of an invited issue on tree nutrition]. Tree Physiol 30:1221-34.
- Kurniawati P. 2011. Pengaruh pemberian inokulum mikoriza dan pemupukan NPK terhadap pertumbuhan semai longkida (*Nauclea orientalis* L.) pada kondisi tergenang dan tidak tergenang. *Skripsi*. Bogor (ID): Institut Pertanian Bogor.
- Lim TK. 2013. *Edible Medicinal and Non-Medicinal Plants:* Volume 5, Fruits. New York (US): Springer.
- Longstreth MMD. 1879. The use of the freezing microtome. Boston Med Surg J 100:632-36.
- Marghescu T. 2001. Restoration of degraded forest land in Thailand: the case of Khao Kho. Unasylva 207 (52):52-6.
- Martínez-Alcántara B, Jover S, Quiñones A, Forner-Giner MÁ, Rodrígues-Gamir J, Legaz F, Primo-Millo E, Iglesias DJ. 2012. Flooding affects uptake and distribution of carbon and nitrogen in citrus seedlings. J Plant Physiol 169:1150-57.
- Mawaddah M. 2012. Pertumbuhan kayu putih (*Melaleuca leucadendron* Linn.) dan Longkida (*Nauclea orientalis* Linn.) pada kondisi tergenang air asam tambang. *Skripsi*. Bogor (ID): Institut Pertanian Bogor.
- Medina CL, Sanches MC, Tucci MLS, Sousa CAF, Cuzzuol GRF, Joly CA. 2009. *Erythrina speciosa* (Leguminosae-Papilionoideae) under soil water saturation: morphophysiological and growth responses. Ann Bot. 104: 671-80.
- Mendoza R, Escudero V, Garcia I. 2005. Plant growth, nutrient acquisition and mycorrhizal symbioses of a waterlogging tolerant legume (*Lotus glaber* Mill.) in a saline-sodic soil. Plant Soil 275: 305-15.
- Muok BO, Ishii T. 2006. Effect of arbuscular mycorrhizal fungi on tree growth and nutrient uptake of *Sclerocarya birrea* under water stress, salt stress and flooding. J. Jpn. Soc. Hortic. Sci. 75:26-31.
- Nakai A, Yurugi Y, Kisanuki H. 2010. Stress responses in *Salix gracilistyla* cuttings subjected to repetitive alternate flooding and drought. Trees 24:1087-95.
- Neto D, Carvalho LM, Cruz C, Martins-Loução MA. 2006. How do mycorrhizas affect C and N relationships in flooded *Aster tripolium* plants?. Plant Soil 279:51-63.
- Nielsen JL, Stewart BR, Pearce DW, Letts MG, JiskootH. 2010. Streamside trees: responses of male, female and hybrid cottonwoods to flooding. Tree Physiol 30:1479-88.

- Osundina MA. 1998. Nodulation and growth of mycorrhizal *Casuarina equisetifolia* J.R. and G. First in response to flooding. Biol Fertil Soils 26:95-9.
- Parolin P. 2009. Submerged in darkness: adaptations to prolonged submergence by woody species of the Amazonian floodplains. Annals of Botany 103:359-76.
- Parolin P, F Wittmann. 2010. Struggle in the flood: tree responses to flooding stress in four tropical floodplain systems. AoB Plants 2010: plq003, doi: 10.1093/aobpla/plq003.
- Petty AM, Douglas MM. 2010. Scale relationships and linkages between woody vegetation communities along a large tropical floodplain river, north Australia. J Tropical Ecol 26:79-92.
- Qiang-Sheng Wu, Ying-Ning Zou, Yong-Ming Huang. 2012. The arbuscular mycorrhizal fungus Diversispora spurca ameliorates effects of waterlogging on growth, root system architecture and antioxidant enzyme activities of citrus seedlings. Fungal Ecology 6 (1): 37-43.
- Sah S, S Reed, K Jayachandran, C Dunn, JB Fisher. 2006. The effect of repeated short-term flooding on mycorrhizal survival in snap bean roots. HortScience 41:598-602.
- Secilia J, Bagyaraj DJ. 1994. Selection of efficient vesiculararbuscular mycorrhizal fungi for wetland rice - a preliminary screen. Mycorrhiza 4: 265-68.
- Smith SE, Read DJ. 2008. *Mycorrhizal Symbiosis. Third Edition*. New York (US): Academic Press.
- Stevens KJ, Spender SW, Peterson RL. 2002. Phosphorus, arbuscular mycorrhizal fungi and performance of the wetland plant *Lythrum salicaria* L. under inundated condition. Mycorrhiza 12: 277-83.
- Stevens KJ, Christopher BW, Joel AJ. 2011. Effects of arbuscular mycorrhizal fungi on seedling growth and development of two wetland plants, *Bidens frondosa* L., and *Eclipta prostrata* (L.) L., grown under three levels of water availability *Mycorrhiza*. 21:279-288.
- Sudha K, Ammani K. 2010. Arbuscular mycorrhizal fungi in medicinal plants in Thrissur district, Kerala. Mycorrhiza News 21(4): 13-8.
- Tanaka K, Masumori M, Yamanoshita T, Tange T. 2011. Morphological and anatomical changes of *Melaleuca cajuputi* under submergence. Trees 25: 695-704.
- Van Splunder I, Voesenek LACJ, Coups H, De Vries XJA, Blom CWPM. 1996. Morphological responses of seedlings of four species of Salicaceae to drought. Can. J. Bot 74: 1988-95.
- Walker C, Mize CW, Menabb HS Jr. 1982. Population of Endogonaceous fungi at two location in Central Iowa. Can. J. Bot. 60:2518-29.